# Passionate about Particulate



# **PCME STACK 990**



Particulate

Measurement

System

TUV and MCERTS Approved Particulate CEM







- Extensively used for measurement (mg/m³) and leak location in bagfilter stack applications
- Upgradeable to include control for up to 16 sensors plus additional 16 calculated channels (eg Mass or normalised concentration)
- Advanced sensor design includes zero, span and unique contamination checks





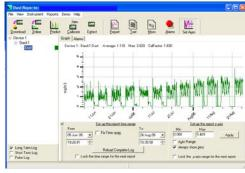
# technology/applications

# **System Description**

The **PCME STACK 990** is an approved particulate measurement system for continuously monitoring emissions from industrial sources. It is predominantly used to monitor particulate emissions in stacks after bag filters, cartridge filters, cyclones and process driers. The instrument combines regulatory approvals (MCERTS and TUV BlmSchV 17) for both dust measurement and leak monitoring, with reliable automatic quality assurance features, rugged operation and advanced diagnostics capability for managing and improving the operation of bagfilter arrestment plant. The **PCME STACK 990** *PLUS* is a multisensor networked system (up to 16) for multi-stack and plant wide monitoring.

The standard and *PLUS* versions of the instrument also include internal data logging suitable for emission recording and data archiving and support the following capability:

- $\bullet$  Normalisation for T and  $\text{O}_2$  (assumes inputs from other analysers).
- Mass calculation (kg/year) capability for both fixed and varying velocity applications (varying velocity requires velocity input).
- Emission reporting and data analysis via optional PC software.
- · Advanced graphic and user interface screens.



Graph showing increasing dust emissions from fabric filter deteriorating over time

# ATEX compliance

An EX (Category I, 2 and 3 ATEX and IECEx) version of the instrument is optionally available for EX Dust Zones 20, 2 I and 22. This system is approved by an independent notified body and uses intrinsic safety (sensor rod) and energy limitation as its protection method. The system is provided with a sensor earth strap (must be connected to stack) and an isolating spur which connects between the sensor rod and control unit. Note: For EX gas zones, the intrinsically safe PCME View 800 series instruments with Category I, 2 and 3 approval is available.

# **Process and Application Conditions**



- Certification range: 0-15mg/m<sup>3</sup> (TUV).
- Long term zero drift: <0.1 mg/m<sup>3</sup>.
- Measurement capability: 0-500mg/m<sup>3</sup>.
- Maintenance interval: I month.
- Inspection frequency: 6 months.
- For measurement in non-condensing flue gases.
- For stack measurement but not suitable for Electrostatic precipitators or applications with water droplets.
- For use in processes with flow of 8m/s-20m/s with no restrictions. Constant velocity required outside this range.
- For stack diameters: 100mm to 6m (flow profile dependent on larger stacks).

# **Principles of Operation**

The instrument uses PCME's unique and patented *ElectroDynamic*<sup>TM</sup> Probe Electrification technology. The sensor electronics measures the current signature created by particles interacting with the grounded sensing rod which protrudes into the stack. The electronics extract a specific frequency band of this signal and electronically filters out the dc current caused by particle collisions. This signal may be correlated to dust concentration by comparison to the results of an iso-kinetic sample for those types of industrial stack applications for which the instrument is designed (see application conditions).

Core features of the *ElectroDynamic*™ Probe Electrification technology are that the signal generated is:

- Unaffected by contamination on the sensor rod (which may cause signal drift issues for other systems).
- Not affected by velocity variations within typical bagfilter velocity ranges (see separate TUV approvals for PCME Ltd technology).
- Reliable and stable in the target applications for the instrument (see Process Conditions). Identical PCME technology to this is used in the PCME QAL 991 instrument which was the first ever probe electrification instrument to become TUV and MCERTS approved against the exacting standards of EN 15267-3 for QAL1.

### Technology Comparisons and Benefits

Compared to other types of AC systems,  $ElectroDynamic^{TM}$  Systems has the following added benefit:

• An optimised frequency spectrum to extend the velocity range over which the system has no cross sensitivity to changing velocity (see TUV approvals).



ELECTRADYNAMIC

Compared to DC triboelectric systems and 'induction sensing and protected probe systems', *ElectroDynamic™* systems have the following added benefits:

- Tolerance to contamination on the rod.
- Stable results and calibrations (protected probes are not necessary in dry applications and therefore drift caused by electrostatic charging effects is avoided).
- Reduced sensitivity to the effects of changing velocity.

# product features

### **Added Value Features**

The PCME STACK 990 includes an advanced level of automatic functionality checks to provide high quality assurance:

- A probe rod short circuit check enables the operator to know when the sensing rod may be electrically shorted to the stack and avoid associated errors.
- A patented probe rod contamination check provides the operator with a pre-warning check of
  possible probe short circuit enabling predictive sensor maintenance scheduling, lower down times
  and confidence of signal quality.
- Automatic electronic zero and drift checks improves measurement reliability and ensures that
  the instrument is in compliance to regulatory standards (TUV, MCERTS, US EPA). These checks
  are done in the sensor to ensure the major part of the instrument is challenged during these
  tests.

The system includes advanced signal processing and diagnostics to permit a plant operator to locate the position of leaking bags as well as improve the quality of emission measurement:

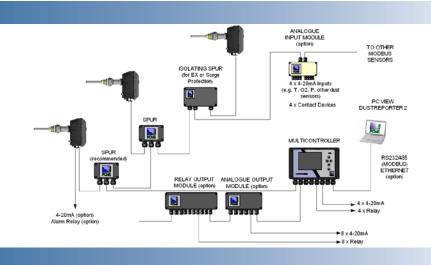
- Rapid dynamic ranging of 10,000:1 permitting bag cleaning pulses to be accurately monitored
  while maintaining high accuracy in background emission measurement. Sufficient dynamic range
  is provided to follow "on-line" and "off-line" bag cleaning cycles for predictive filter failure and
  faulty bag location detection.
- Rolling digital average calculations for accurate emission measurementthese tests.

A range of ruggedized sensor options for challenging stack applications are also available: the quality of emission measurement:

- A patented insulated sensing rod option for use in high humidity and condensing gas applications. This gives the instrument unrivalled performance in process drier applications.
- An active/passive design to eliminate any concerns or effects of condensation in the stack connection stub.
- Enhanced corrosion protection (wetted parts).

# System Layout

The *PLUS* version of the instrument permits up to 16 sensors to be connected to a single central control unit. The control unit provides power for the sensors (additional Power Supply Units (PSU) required on larger systems) and industry standard outputs (4-20mA, RS232/RS485 Modbus) are provided for easy connection to plant control systems. The control unit also comprises a powerful data logging capability to permit process and regulatory reporting. In addition, other PCME modbus sensors can be connected to the control unit.



Standard System


Advanced probe

contamination

check

PLUS System

# **Control Unit Options**



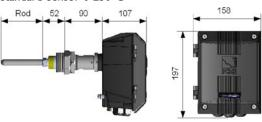


#### Interface module MultiController Controller Type No of Sensor Channels 1-16 ICON Driven Multilingual Menus Emission and Alarm levels Emission and Alarm levels Quality Assurance results Quality Assurance results Calibration screens Calibration screens Review data logs Review data logs Show graph and bar chart Show graphs and multi bar charts Set up and password Set up and password Advanced calculations (Mass, normalisation) Advanced calculations (Mass normalisation) Bagfilter Optimisation Diagnostics Pulse log review for diagnosing location of Pulse log review for diagnosing location of leaking bags leaking bags Emission Data Logs Capacity stated for I sensor Capacity stated for 4 sensors Long (averages for reporting) 12 months @ 15 minutes 12 months @ 15 minutes Short (process trends) 7 days @ I minute 7 days @ I minute 2 hours @ I second Pulse data 2 hour @ I second 500 entries 500 entries Ethernet Enabled Option None Ethernet (Modbus TCP) (optional) I x RS-485 (Modbus RTU) I x RS-485 (Modbus RTU) Outputs $1 \times 4-20 \text{mA} (500 \text{ ohm})$ $4 \times 4-20 \text{mA} (500 \text{ ohm})$ 2 x Relay (2A@250V, user selectable) 4 × Relay (2A@250V, user selectable) 4 inputs for plant off indication, bag cleaning I input for plant off indication, bag cleaning Inputs reference and multiple calibrations reference and multiple calibrations Enclosure Size (mm) 220 W × 123 H × 80 D 263 W × 160 H × 91 D Power Supply 90 to 260 VAC (50/60Hz), IA 90 to 260 VAC (50/60Hz), IA



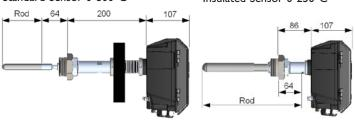
## **Dimensions**

#### Standard Sensor 0-250°C

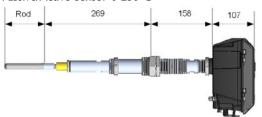


# Standard Sensor 0-800°C

## Insulated Sensor 0-250°C



#### Passive/Active Sensor 0-250°C



Enclosure Temperature Rating	-25°C to +55°C
Enclosure Rating	IP65
Enclosure Material	Die-cast aluminum (polyester powder coated)
Connection Required on Duct	I.5 " BSP (female) Ensure opening/hole in stack wall is at least 45mm
Power Requirements	24V provided by the control unit
Cable Entries	3 x M20 gland/conduit entries
Air Purge Requirements	May be required on some applications (consult PCME). Requires optional air purge fitting and external supply of 5-10 litres/min of dry clean, oil free instrument air

# **Order Codes**

# PCME STACK 990 PCME STACK 990 PLUS

[single channel]

[multi channel]

# Control Unit Options

CON 990 – A B

А	Controller	PLUS version (MultiController) Standard version (Interface Module)	M I
В	Ethemet	None Ethernet fitted ( <i>PLUS</i> version only)	0 ET

Example: CON 990

# System Options

4-core Cable	Specify length required (10m per sensor included as standard)	CAB4
Spur	Divides cable into 2 branches	SPR
Power Supply/Repeater	Voltage and signal boost for extended cabling runs with multiple sensors	PWR
Analogue Input Module (AIM)	4 × 4-20mA inputs 4 × Digital inputs	AIM
Analogue Output Module (AOM)	8 x 4-20mA (500 Ohm)	AOM
Alarm Output Module (ROM)	8 x Relay (1A @ 250V)	ROM
Isolating Spur	Provides Surge protection	SPR-X

#### PC Software Options

PC View	View of real time data	PV
Dust Reporter 2	Emission reporting and analysis	DR
Configuration Wizard	Remote setup	CW
Dust Reporter Options	Online Predict Auto Download	O P A-D

#### Sensor Options

SEN 990 - I 2 3 ( 4 5 6 7 )

52.7776			
	Sensor Type	Standard sensor 0-250°C Insulated sensor 0-250°C Passive/active sensor 0-250°C Standard sensor 0-400°C Passive/active sensor 0-400°C Standard sensor 0-800°C Passive/active sensor 0-800°C Standard sensor 0-400°C 0-10bar	250S 250I 250P 400S 400P 800S 800P 400SP
2	Rod Length	0100-1000mm *	RODxxxx
3	ATEX/IECEx Category	None ATEX: Category 3 dust (zone 22) ** ATEX: Category I dust (zone 20) *** IECEx: Category I dust (zone 20) ***	0 X22 X20 I20

<sup>\*</sup>limited to 800mm on 400°C, 800°C and passive/active versions.

#### Sensor Accessories

4	Air Purge Fitting	None Air purge fitting	0 AP
5	Air Filter/Regulator	None Filter + regulator assembly	0 REG
6	Stack Connection	I.5" BSP (standard) Flange Flanged air purge adapter Wetted parts (Hastelloy ®) (up to 250°C) Wetted parts (Hastelloy ®) (up to 600°C)	0 FL FAPA H250 H600
7	Local 4-20mA and Relay	None Local 4-20mA and Alarm Relays	0 420L

250S ROD0500 X20 REG 0 420L Example: SEN 990

# **About PCME Ltd**

As a progressive environmental Company, PCME specialises in particulate measurement for industrial processes. With a worldwide reputation for reliability, innovation and technological excellence, the Company produces equipment for concentration and mass monitoring for regulatory, environmental and process control requirements. A dedicated team of qualified application and sales engineers is always on hand and should be consulted in the selection and usage of the most suitable equipment for any particulate application.

www.pcme.co.uk

Contact your national or area

## **PCME Ltd**

Clearview Building 60 Edison Road St Ives Cambs UK PE27 3GH

Tel: +44 (0) I 480 468200 Fax: +44 (0) 1480 463400 E-mail: contact@pcme.co.uk

www.pcme.co.uk

<sup>\*\*</sup>standard 250°C and passive/active 250°C only

<sup>\*\*\*</sup>standard 250°C only. Isolating spur provided with sensor.